Lockers

The whole welded workshop cupboards have a robust construction with three-point locking to withstand the strain. GBP's lockable small cupboards in various sizes and designs helps you keep track of all the small things. The cupboards are manufactured from sturdy steel sheet metal, coated in blue lacquer and fitted with cylinder locks. Delivered in blue RAL 5005 and grey RAL 9002.





Catch tray available as accessory, see page 81.



Workshop cupboard, seam welded

Sturdy construction with three-point locking. Fitted with perforated rails for mounting of various accessories such as tool panels, fixed shelves, pull-out shelves, drawers and drawer dividers. The high workshop cupboard is also available with a whole perforated panel in each door. The low workshop cupboard can be equipped with rubber mat. Delivered without accessories.

Maximum load uniformely distributed weight/shelf: 50 kg Maximum load uniformely distributed weight/cupboard: 500 kg

Item No.	Description
35-641-2160	High workshop cupboard 1020x540x2000 mm,
	blue, weight 75 kg
35-652-2160	High workshop cupboard 1020x540x2000 mm
	with perforated door panels, blue, weight 85 kg
40-992-2160	High workshop cupboard 1020x540x2000 mm
	with code lock, blue, weight 75 kg
35-642-2160	Low workshop cupboard 1020x540x1070 mm,
	blue, weight 40 kg
35-662-2160	Low workshop cupboard 1020x540x1500 mm,
	blue, weight 50 kg

NEW! Available also in 1.5 m height



LED LIGHTING RAMP INSIDE CUPBOARD

LED lighting that is mounted inside the cupboard. Automatically lit when you open the cupboard and gives a good luminous intensity in the cupboards telescoping drawers and shelves. Mounted by customer.


Item No.	Description
41-245-0001	LED lighting for workshop cupboard,
	2x3.6 W. weight 1.1 kg



ENERGY PANEL INSIDE THE CUPBOARD

Energy panel for moutning in the cupboards wall rails, 6 sockets 230 V. Main switch with LED.

Item No.	Description
41-326-0001	Energy panel, 900 mm, silver, weight 2 kg



CATCH TRAY AND PERFORATED SHELF

Storage drawer which, in combination with perforated shelf, is suitable for storing and handling of bottles and containers that might leak.

Item No.	Description
41-645-1801	Catch tray inner dimensions 965x430x68 mm,
	blue, weight 7,5 kg
41-644-1801	Perforated shelf, 970x435x31 mm,
	blue, weight 3,5 kg



FIXED SHELF

Delivered with 4 shelf notches/shelf for mounting in the cupboards perforated rails. Delivered in 2-pack. Maximum load, uniformely distributed weight Item No. 35-659-1802: 50 kg Maximum load, uniformely distributed weight Item No. 40-989-1802: 100 kg

Item No.	Description
35-659-1802	Fixed shelf, 974x440 mm, blue, weight 11 kg
40-989-1802	Fixed enforced shelf, 974x440 mm,
	blue, weight 11 kg

DRAWER DIVIDERS

With 2x3 drawers 450x445x100 mm. Place on fixed shelf. Drawer inserts, see page 52. Maximum load, uniformely distributed weight: 50 kg.

Item No.	Description
35-644-1801	Drawer divider, 970x450x360 mm,
	blue, weight 39 kg





SHELF WITH TELESCOPING RAILS

Suitable for workshop cupboard. Telescopic shelf. Can be mounted with smooth top or with extended lip for keeping small details on the shelf. The shelf is mounted



on telescoping rails. With the doors of the workshop cupboard opened 90° the shelf can be pulled out 110%. The cupboards does not require any extra side space - they can be placed close together or in a corner. Maximum load, uniformely distributed weight: 25 kg

Item No.	Description
35-653-1801	Shelf with telescoping rails,
	875x455 mm, blue, weight 7,5 kg

CORRUGATED RUBBER MAT

Corrugated rubber mat for low workshop cupboard (35-642).



item No.	Description
35-649-7001	Corrugated rubber mat,
	1010x490 mm, black weight 1,4 kg

BASE FRAME FOR TOOL CUPBOARD

Base frame for tool cupboard for pallet jack and truck.



Item No.	Description
41-004-7001	Base frame for workshop cupboard
	(for forklift and truck), weight 15 kg

SHELF DIVIDER

Shelf divider for fixed shelf 440 mm. Clamped onto the shelf on forward and back edge. Delivered in 2-pack.

Item No.	Description
35-643-1802	Shelf divider,
	height175 mm,
	blue weight 1 kg



SUSPENSION BEAM

With integrated attachments for straight or angled mounting. Maximum load, uniformely distributed weight: 20 kg



Item No.	Description
35-870-1801	Suspension beam, blue, 900x80 mm, weight 63 kg


DRAWER WITH TELESCOPING RAILS

Suitable for workshop cupboard. Telescopic shelf.



The drawer is mounted on telescoping rails. With the doors of the workshop cupboard opened 90° the shelf can be pulled out 110%. The cupboards does not require any extra side space. Maximum load, uniformely distributed weight: 50 kg.

Item No.	Description
35-654-1801	Drawer with telescoping rails, 875x445x100 mm
	(inner dimensions), blue, weight 10 kg



PERFORATED PANEL, REAR PANEL

Delivered with suspension fittings for mounting on the perforated rails in the back of the tool cupboard.

Item No.	Description
35-856-1030	Perforated panel, rear panel,
	870x480 mm, blue, weight 5 kg



PERFORATED PANEL, SIDE PANEL, PAIRS

Delivered with suspension fittings for mounting on the perforated rails on the sides of the tool cupboard.

Item No.	Description
35-861-1830	Perforated panel,
	side panel, pair,
	400x480 mm,
	blue, weight 3 kg



PERFORATED PANEL, DOOR PANEL FOR HIGH WORKSHOP CUPBOARD

For mounting on the inside of the right hand door. Fittings are included. Maximum 2 per cupboard..

Item No.	Description
35-863-1830	Perforated panel, door panel for
	workshop cupboard, 475x430 mm,
	blue, weight 3,2 kg



Tool cabinet, fully welded



TOOL CABINET

A series of fully welded sturdy tool cabinets in four sizes with accessories. Colour cabinet RAL 9002, doors RAL 5005. Load capacity: 100 kg/shelf.

Item No.	Dimension mm	Number of shelves
70298-2160	1990x1000x435	4
70386-2160	1040x500x435	2
70385-2160	1040x1000x435	2



ACCESSORIES

Item No.	Description
70365	Shelf incl. hooks 1000x435 mm
70269	Sliding shelf 965x364 mm
70565-01	Shelf incl. hooks 495x730 mm
50373	Hook for shelf
70366	Drawer 890x358x100 mm (inner dim.)
70387-06	Tool panel SMV 920x590 mm (back
70388-06	Tool panel SMV 338x600 mm (door)
71923	Lock complete incl. two keys
71925	Extra key (grinded)


ITEM NO. 70386-2106



ITEM NO. 70385-2106



MODELS OF TOOL PANELS



Refer to hooks on pages 75–79.